## JULEXCAPITAL

### Can TAA replace the 60/40 portfolio?

Rob Brown, PhD, CFA

Julex Capital Advisory Board Member, Website www.robbrownonline.com



40 Grove Street, Suite 140, Wellesley, MA 02482
Phone 781-489-5398
Email info@julexcapital.com
Web www.julexcapital.com



# TAA, does it solve for the fact that bonds can't work with interest rates this low?

Do I replace my clients balanced stock/bond portfolio with TAA? In part or in whole?



**Opinion & Advice** 

# Sovereign Bonds May Not Save Your Portfolio

By Richard Cookson October 28, 2020, 11:30 PM MST

- Government debt cannot diversify your portfolio. It may end up amplifying your risks.
- Worst of all, pretty much every institutional investor uses a risk-management system
  that assumes a negative correlation between bonds and equities. If this flips around
  then they would have to cut all risk willy-nilly. All these things mean that a correlation
  turnaround, were it to occur, would be fast and savage.

My working life has included pretty much the highest and lowest government bond yields in history. In the early 1980s U.S. 10-year yields touched 16%. Earlier this year they fell to 50 basis points. That's





# Is it time to forget what you learned about investing in bonds?

By Russ Wiles October 27, 2020, 1:12 PM ET

- Yields have dropped so much, that their income and diversification benefits are questioned
- Bonds It's simply an asset class with no positive expected returns

The stock market has had a wild ride this year, and more turbulence could lie ahead, what with a rancorous presidential election nearing and possibly more economic damage if a second COVID-19 wave hits.



Markets

# The 40 in 60/40 Portfolios Is Getting Wilder and Wilder

By Sally Bakewell and Paula Seligson October 24, 2020, 6:00 AM MST

- Record-low yields make conventional formula untenable for many
- Some seeking more esoteric types of debt to meet obligations

It probably sounds crazy to talk about a crisis facing American investors right now. The stock market is still white hot, and bonds have barely lost a beat after surging earlier this year.

Yet dig a little deeper and you'll notice not all is as it seems.



Markets

# In New 60/40 Portfolio, Riskier Hedges Are Displacing U.S. Debt

By Vivien Lou Chen and Katherine Greifeld October 20, 2020, 3:00 AM MST

- Surging demand seen in options to offset stocks at Swan Global
- Currencies are another alternative 'few are good at': Toews

The hunt for new hedges is in full gear.

While much has been made about the search for yield in a world of ultra-low interest rates, valuations in the U.S. Treasury market also leave very little room for price gains to counteract losses should the high-flying stock market turn lower. It's a dilemma that could reshape the classic investing strategy of 60% stocks and 40% bonds as the Federal Reserve holds rates near zero for the foreseeable future.



Markets

# If 60/40 Keeps Working, Democracy Has Failed, Paul McCulley Says

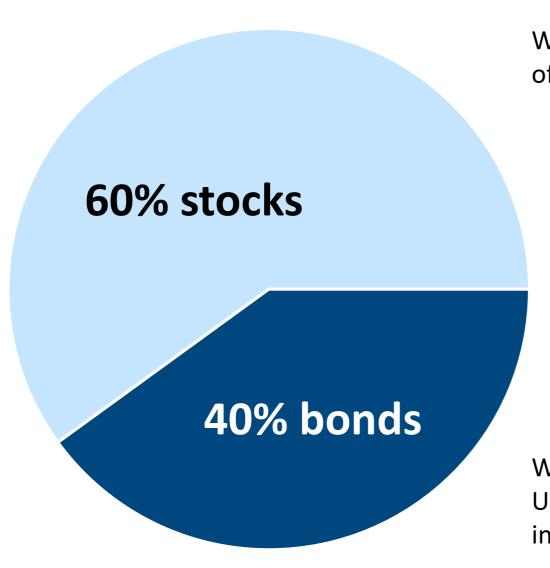
By Joe Weisenthal September 3, 2020, 3:00 AM MST

- Strategy's success signals capital's win over labor, he says
- Former Pimco economist hopes Wall Street finds 'new paradigm'

Portfolios consisting of 60% equities and 40% bonds have had an incredible run, both this year and over the long term.

However, with yields on long-term Treasuries near all-time lows, the chorus of naysayers toward the socalled 60/40 portfolio has grown. The criticism is based on the very reasonable grounds that you're not getting paid much to hold bonds and there isn't much scope left for capital appreciation.

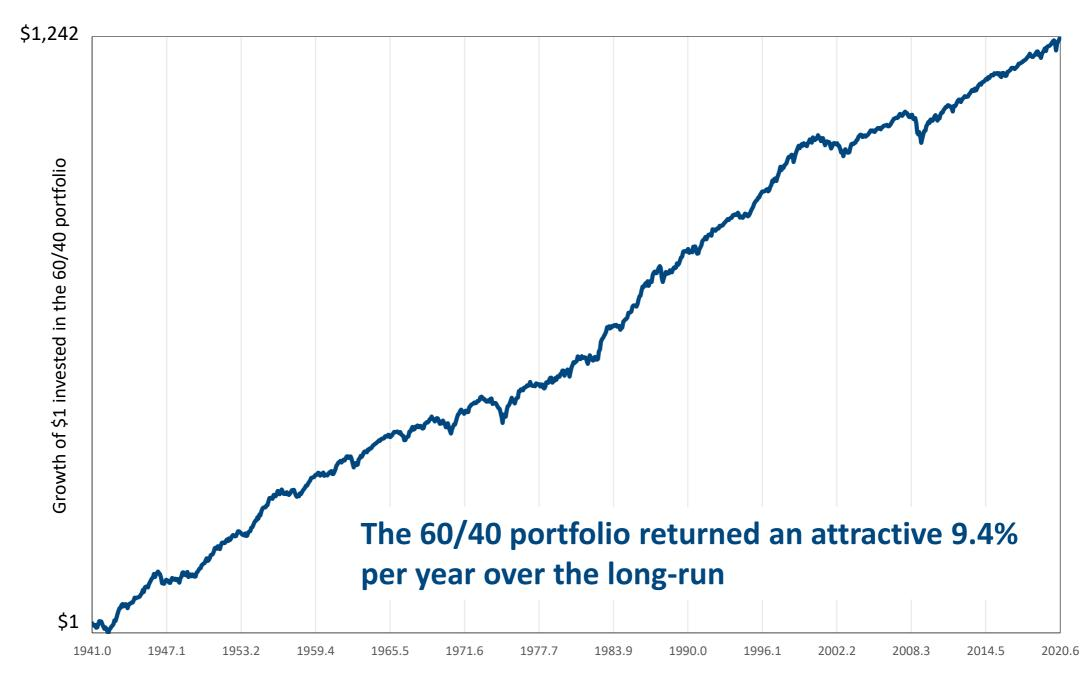




Well diversified across the stocks of 500 prominent U.S. corporations

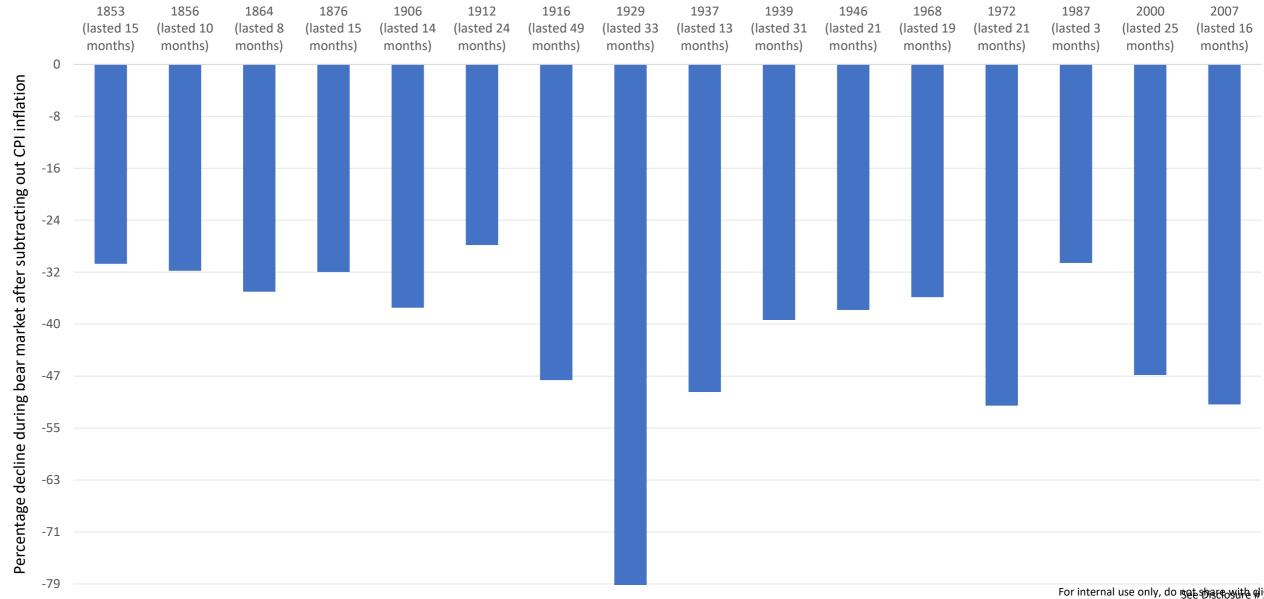
Well diversified across intermediate-term U.S. Treasury bonds and high-quality investment grade U.S. corporate bonds







#### Bear markets have been both severe and long-lasting





Partially offset stock losses during bear market

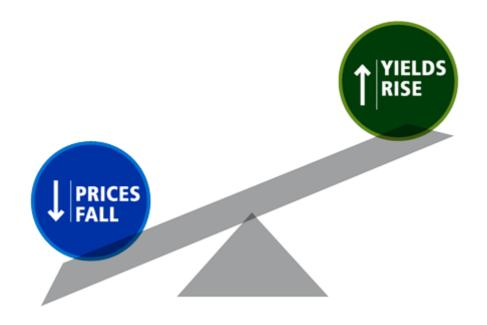
PRIMARY role of bonds in a larger portfolio

**Current income** 

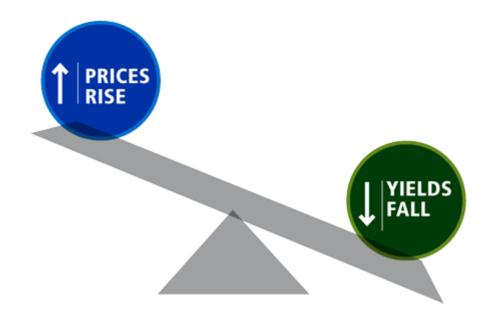
SECONDARY role of bonds in larger portfolio



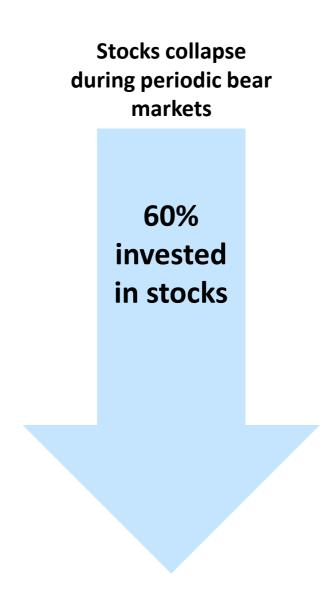
#### When interest rates rise




#### When interest rates fall



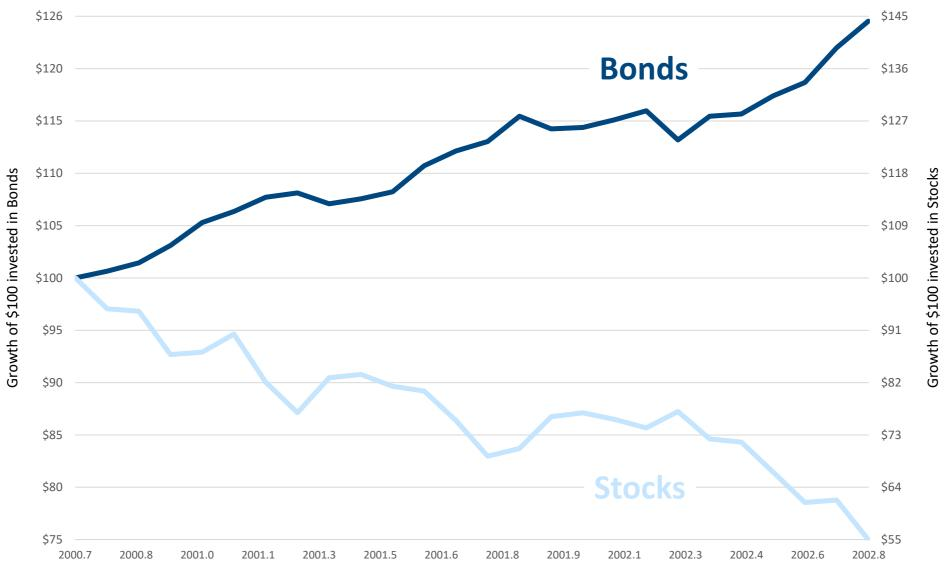






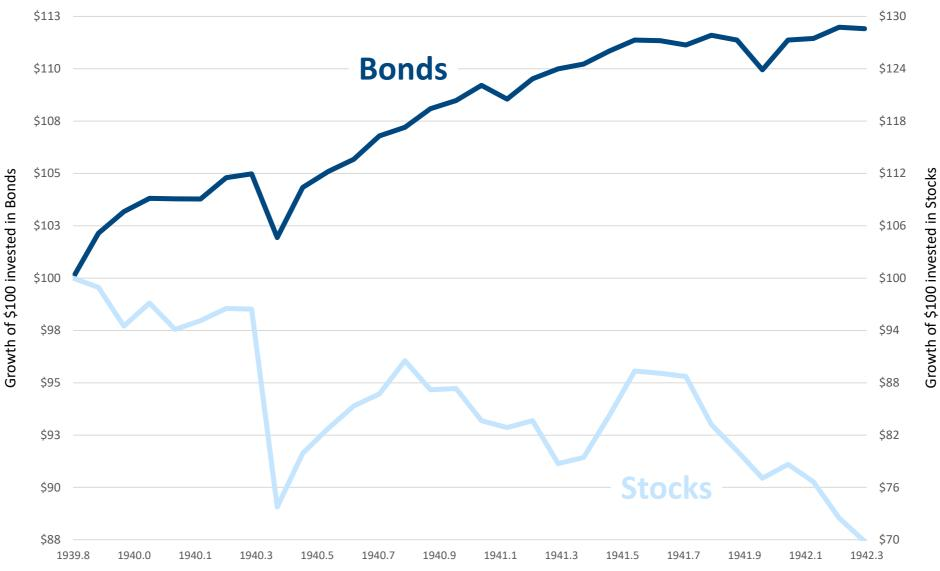


#### Bear market of 2000 - Aug 2000 to Sept 2002





#### Bear market of 1939 - Sept 1939 to Apr 1942



#### But the world is different today - and not in a small way







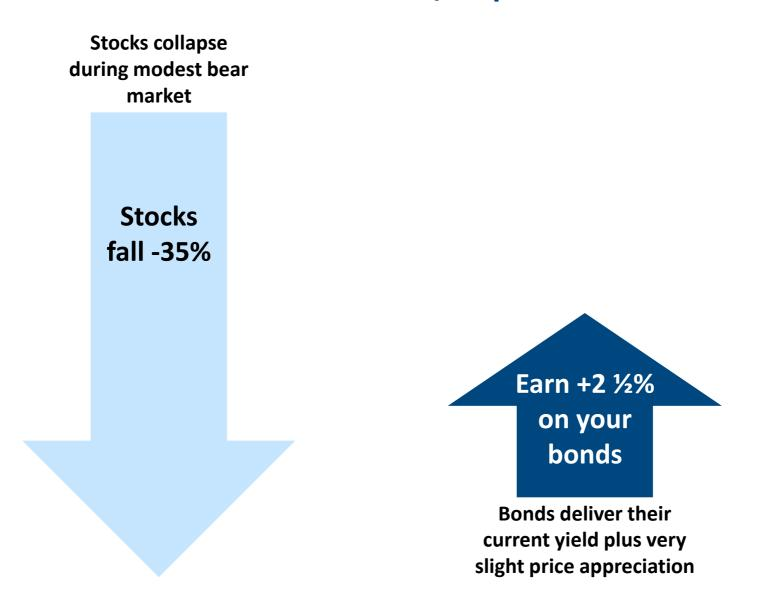
#### Bond prices will rise or fall by the following amounts depending on the direction interest rates take

Change in interest rates (from current levels)	10-year U.S. Treasury bond	30-year U.S. Treasury bond
-25bps	+2%	+6%
+25bps	-2%	-6%
+50bps	-5%	-12%
+100bps	-10%	-25%
+200bps	-19%	-49%
+250bps	-24%	-61%

Based on where interest rates stood on August 19, 2020 Assumes an instantaneous change in the level of interest rates, i.e., overnight

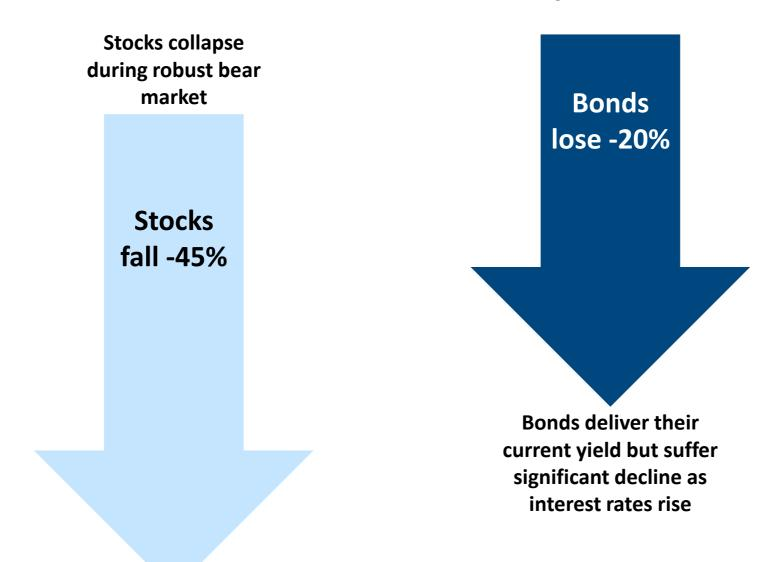


#### BEST case scenario - Your 60/40 portfolio losses -20%



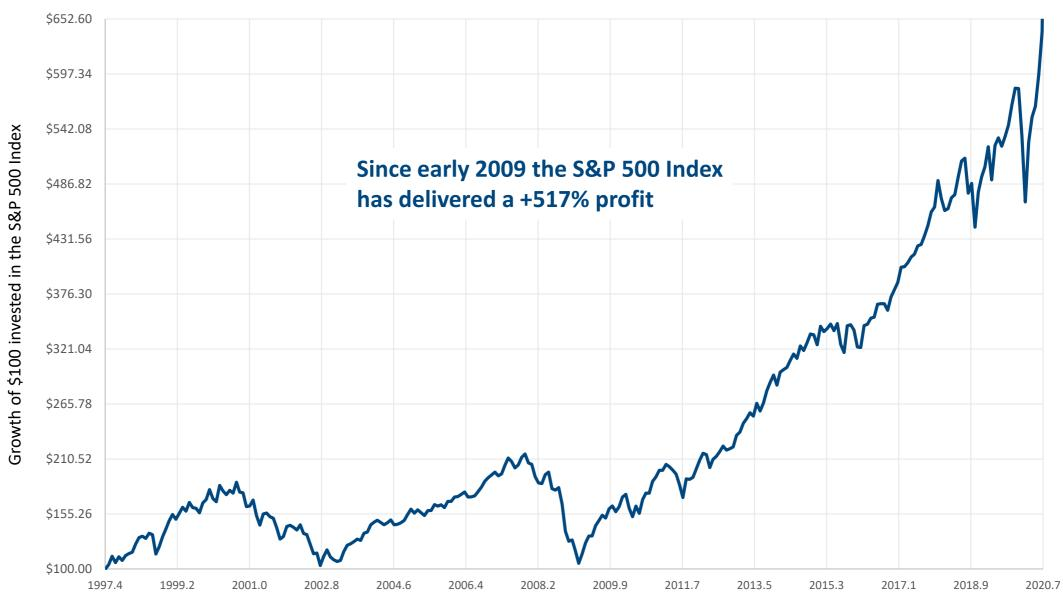


#### WORST case scenario - Your 60/40 portfolio losses -35%





#### The current bull market is long in the tooth

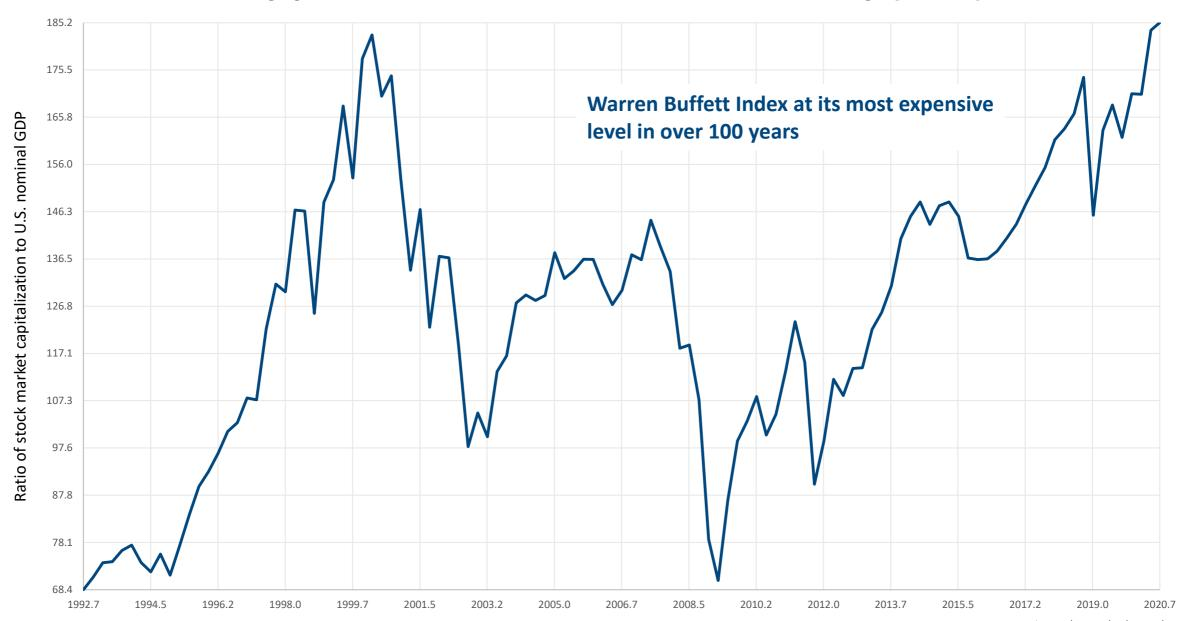








#### Stocks are richly priced relative to the U.S. economy (GDP)



#### Great past performance provides NO basis for future success



#### One of the very best bond funds

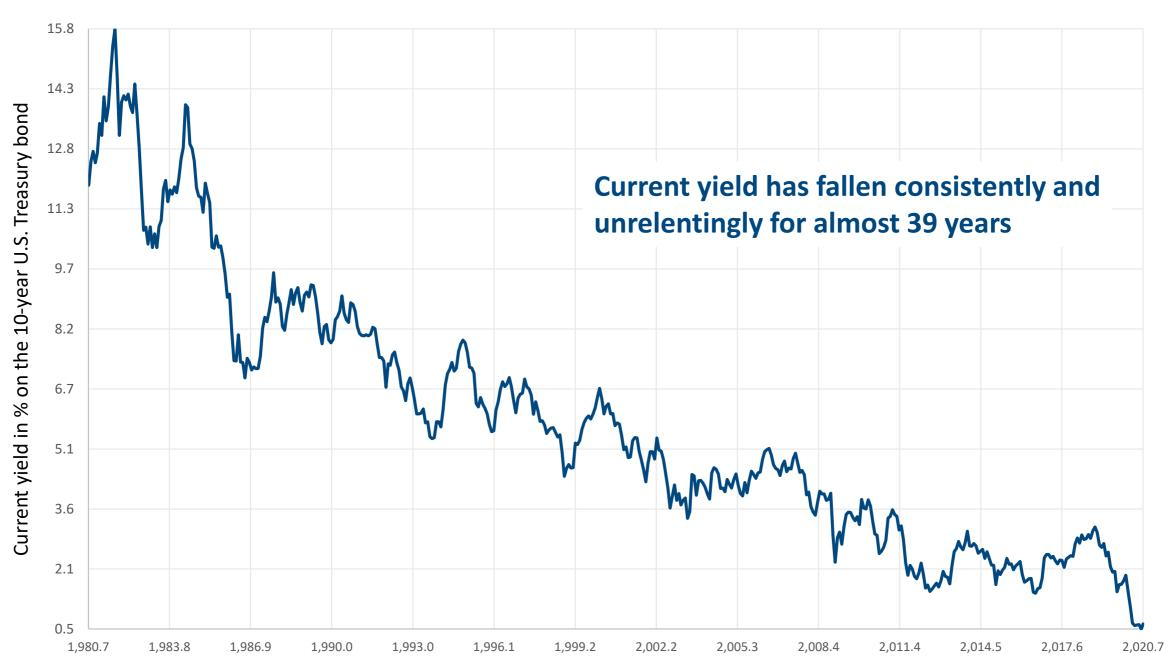
Vanguard Long-Term Investment Grade Bond Fund (VWESX)

14.2%	year to date (through Aug 23rd)
22.5%	over last year
9.9%	per year, last 5 years
8.6%	per year, last 10 years
8.7%	per year, since inception (more than 37 years)

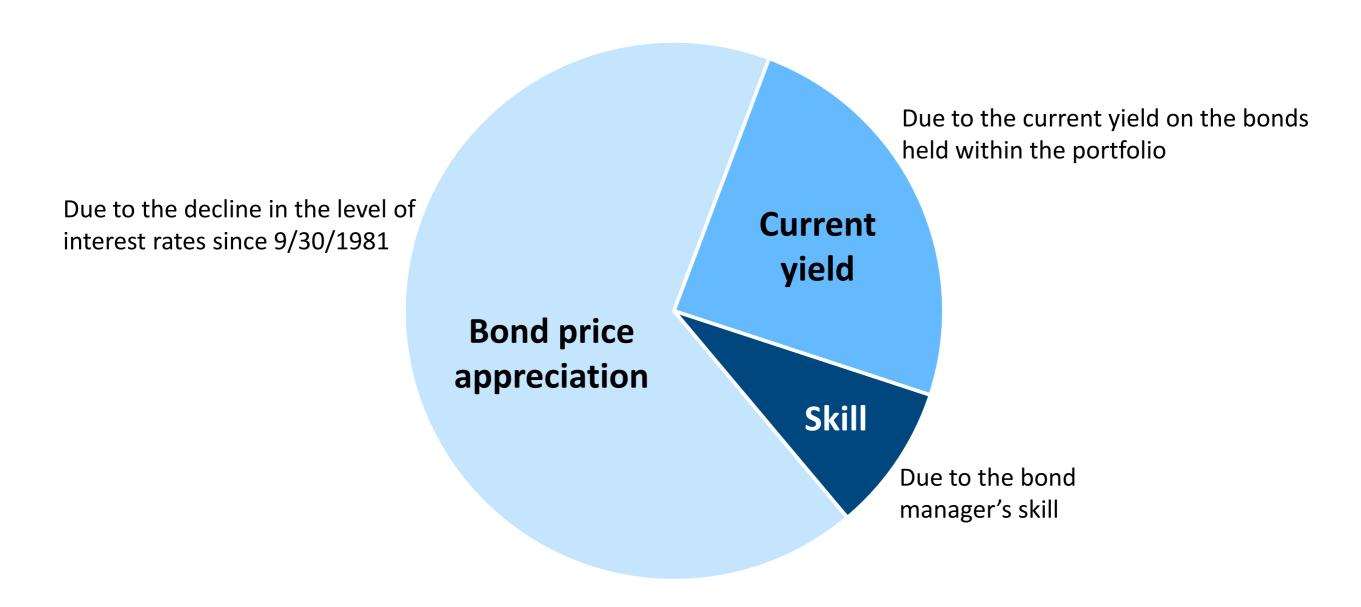
Returns other than year-to-date are as of July 31, 2020

#### Past performance is explained, primarily by declining interest rates









## Great past performance provides NO basis for future success - continued JULEX CAPITAL



#### One of the very best bond funds

Vanguard Long-Term Investment Grade Bond Fund (VWESX)

14.2%	year to date (through Aug 23rd)
22.5%	over last year
9.9%	per year, last 5 years
8.6%	per year, last 10 years
8.7%	per year, since inception (more than 37 years)

Returns other than year-to-date are as of July 31, 2020

#### But terrible downside risk . . . when interest rates rise

Change in interest rates (from current levels)

Vanguard Bond Fund (VWESX)

-25bps	+4%
+25bps	-4%
+50bps	-8%
+100bps	-15%
+200bps	-31%
+250bps	-38%

Based on where interest rates stood on August 23, 2020 Assumes an instantaneous change in the level of interest rates, i.e., overnight



#### **Govt Deficit**

Large and rapidly growing

Abandonment of fiscal discipline or prudence

Gigantic future entitlement programs

#### **Inflation**

Rising inflationary expectations

Precious metals prices setting new record highs

#### **Interest rates**

Large increases

Expectations for rising rates many years into the future

#### U.S. Dollar

Falling U.S. Dollar

Growing dependence on other nations funding our deficits

#### **Politics**

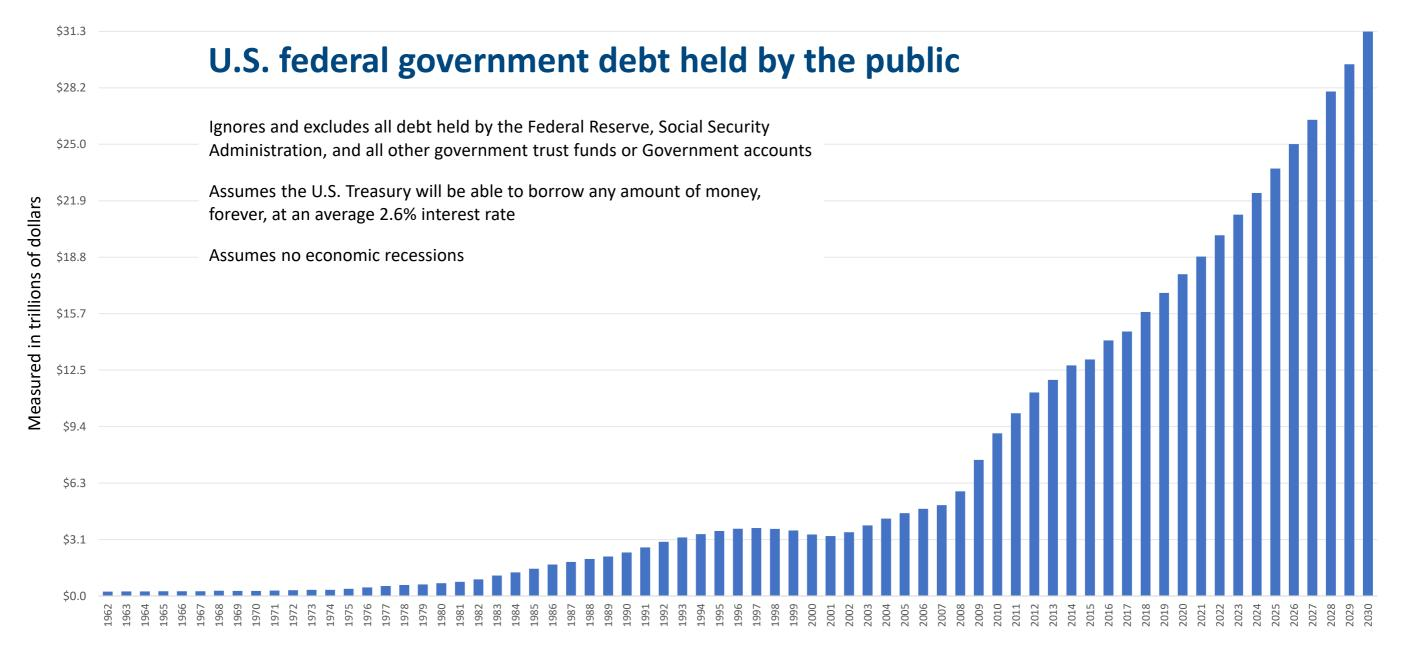
Political turmoil

Rise of polarizing factions

Tribalism

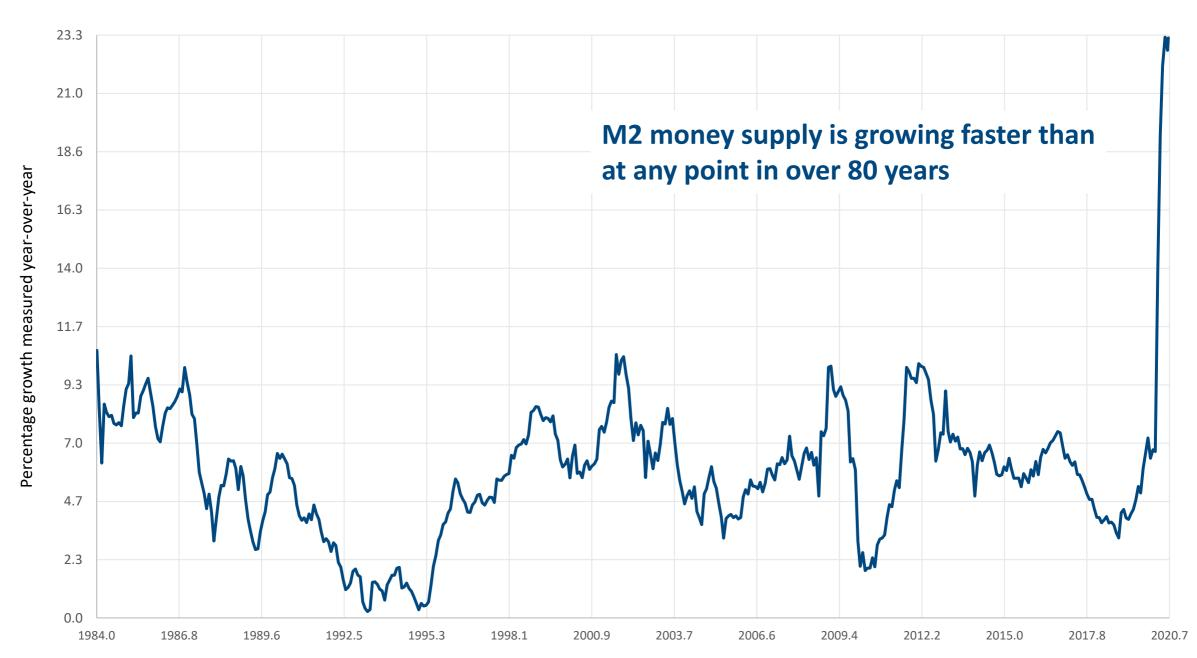
#### An optimistic forecast for future federal government deficits



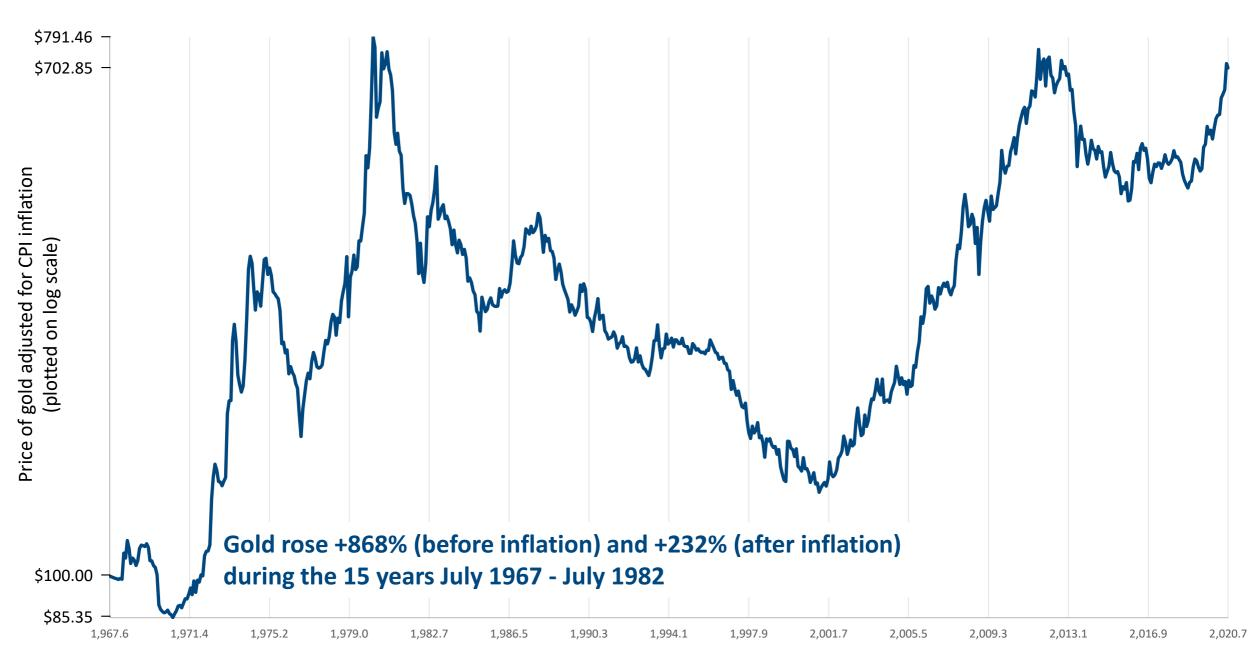


#### The U.S. Federal Reserve is printing money at an accelerating pace











#### **Govt Deficit**

Large and rapidly growing

Abandonment of fiscal discipline or prudence

Gigantic future entitlement programs

#### **Inflation**

Rising inflationary expectations

Precious metals prices setting new record highs

#### **Interest rates**

Large increases

Expectations for rising rates many years into the future

#### U.S. Dollar

Falling U.S. Dollar

Growing dependence on other nations funding our deficits

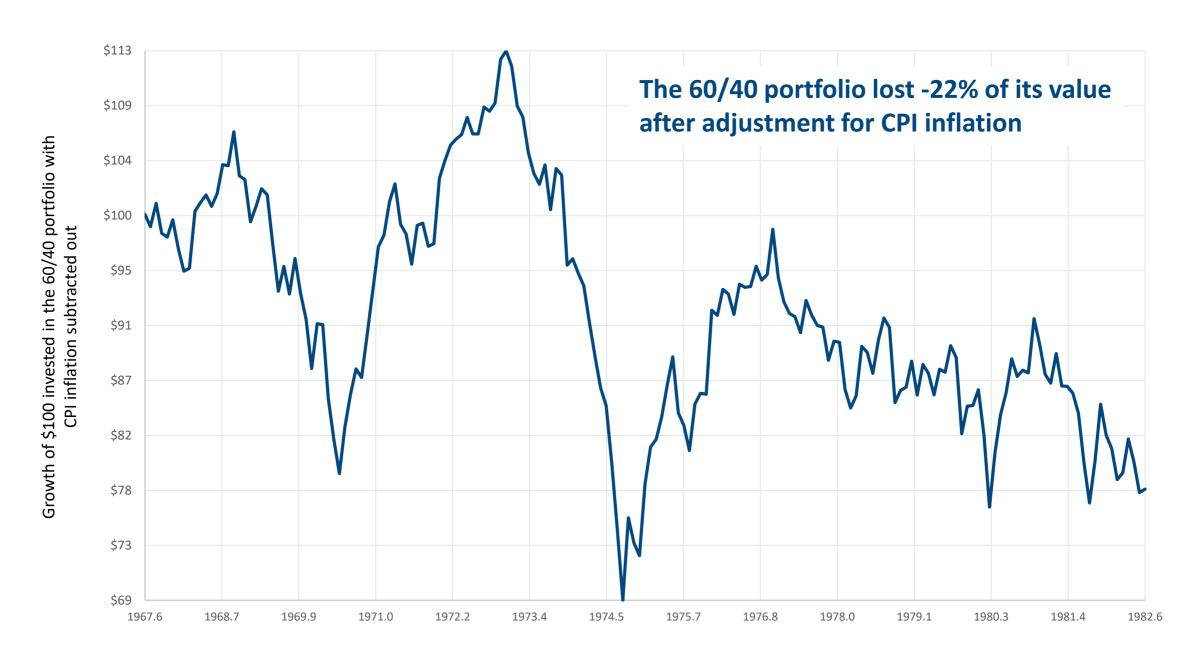
#### **Politics**

Political turmoil

Rise of polarizing factions

Tribalism







# Bonds can't successfully play their necessary role

One last way of understanding the problem

#### As interest rates fall



- Near-zero interest rates have eliminated bond's portfolio functionality
- Cash flow and equity hedging are virtually eliminated
- As rates have approached zero
  - Duration (interest rate sensitivity) has skyrocketed
  - Income has evaporated
  - Ability of bonds to offset stock losses during bear markets is gone



• This graph shows the "Point of Zero Return" for a 10-Year Treasury. How much cushion to higher rates a bond has before its 12-month return falls to zero, currently at 6bps





### Possible solutions

Each offers a different set of pros and cons



#### Potential remedies for the future failure of 60/40 portfolios

Tactical asset allocation

While strictly avoiding predicting market direction or turning points

Extremely patient, bottom-up stock picking

Maintaining drypowder in ultra-short Treasuries Ownership of commercial real estate

**Bricks & mortar** 

Active bond picking

Virtually impossible to offer a commercially viable product

#### Pros and cons for each possible solutions



#### MOST likely to succeed LEAST likely to succeed

#### Tactical asset allocation (sector rotation)

- Continuously adapts and aligns with the changing environment
- Greatest opportunity to enhance returns and mitigate bear market collapse
- Hunts cross the entire range of possible asset categories
- Does not track any performance index
- Terribly tax inefficient
- Fails miserably in the short-run (e.g., three or four years)

### Patient bottom-up stock picking (deep value with dry-powder)

- Tremendous outperformance opportunity for the patient investor
- Based on the common sense logic of "Buying \$1 worth of assets for 50¢"

- Requires a full market cycle (one complete bull and bear market)
- Does not track any performance index
- Greater week-to-week volatility

#### Private non-traded real estate (bricks & mortar)

 Potential to earn attractive premiums by accepting the risks associated with illiquidity, manager-skill, and specific property-types

#### Active bond picker (mutual fund)

 Opportunity at three distinct levels: asset-class, sector, and individual issuer

- Rising cap rates pose a serious threat
- High hidden expense ratios
- Requires unusually restrictive manager screening and selection processes
- Fails to get you out of stocks

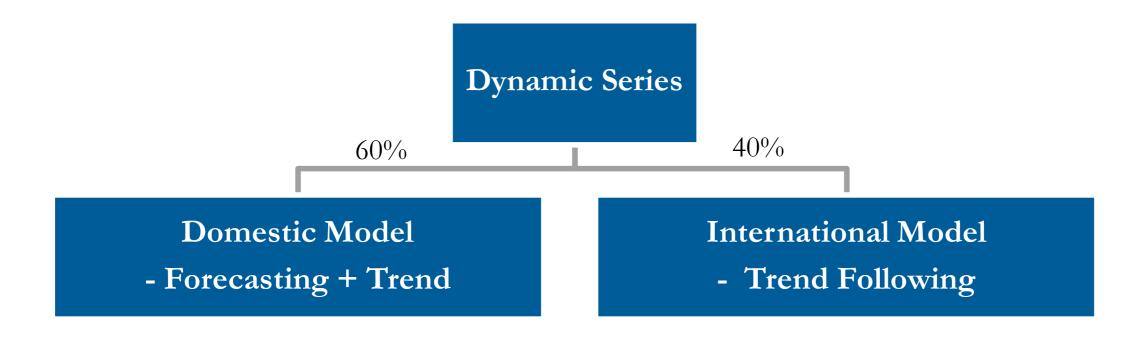
- Virtually impossible to offer a commercially viable mutual fund following such a strategy
- Successful active bond managers pursuing such an objective quickly turn into tactical asset allocators
- Fails to get you out of stocks



### The Julex Capital solution

My favorite





#### Benefits of Multi Strategies:

- Better risk-adjusted return
- Model risk mitigation

#### Investment approach - multi strategies, continued





**International Model** 

#### Identify Market Regime (Risk on/Weak Risk On/Risk off)

Economic Fundamentals, Trends, Liquidity and Volatility



Invest in Sectors with the Strongest Trends

**Multi-period Momentum Decision Process** 



Reduce Return Volatility

Volatility Weighted Portfolio Construction

Detect Market Trends from Noisy Data

Multi-Resolution Trend Analysis



**Invest in Countries with Positive Trends** 

Adapt the Lengths of Trends to Volatility



Reduce Return Volatility

Volatility Weighted Portfolio Construction


#### Investment universe













Jeff Megar, CFA Email jeff.megar@julexcapital.com Office 781-772-1378

Brian Phelan Email brian.phelan@julexcapital.com Cell 508-527-1431

Bob Peatman
Email bob.peatman@julexcapital.com
Cell 617-875-9316

#### **Important Disclosures**



This information in this presentation is for the purpose of information exchange. This is not a solicitation or offer to buy or sell any security. You must do your own due diligence and consult a professional investment advisor before making any investment decisions. The use of a proprietary technique, model or algorithm does not guarantee any specific or profitable results. Past performance is not indicative of future returns. The performance data presented are gross returns, unless otherwise noted.

The risk of loss in trading securities can be substantial. You should therefore carefully consider whether such trading is suitable for you in light of your financial condition. All information posted is believed to come from reliable sources. We do not warrant the accuracy or completeness of information made available and therefore will not be liable for any losses incurred.

Some part of the investment performance shown is HYPOTHETICAL. It is based on the back tests of historical data. Hypothetical performance results have many inherent limitations, some of which are described below. No representation is being made that any account will or is likely to achieve profits or losses similar to those shown. In fact, there are frequently sharp differences between hypothetical performance results and the actual results subsequently achieved by any particular trading program.

One of the limitations of hypothetical performance results is that they are generally prepared with the benefit of hindsight. In addition, hypothetical trading does not involve financial risk, and no hypothetical trading record can completely account for the impact of financial risk in actual trading. For example, the ability to withstand losses or adhere to a particular trading program in spite of trading losses are material points which can also adversely affect actual trading results. There are numerous other factors related to the markets in general or to the implementation of any specific trading program which cannot be fully accounted for in the presentation of hypothetical performance results and all of which can adversely affect actual trading results.

The composition of a benchmark index may not reflect the manner in which a Julex portfolio is constructed in relation to expected or achieved returns, investment holdings, portfolio guidelines, restrictions, sectors, correlations, concentrations, volatility, or tracking error targets, all of which are subject to change over time.

No representation or warranty is made to the reasonableness of the assumptions made or that all assumptions used to construct the performance provided have been stated or fully considered.